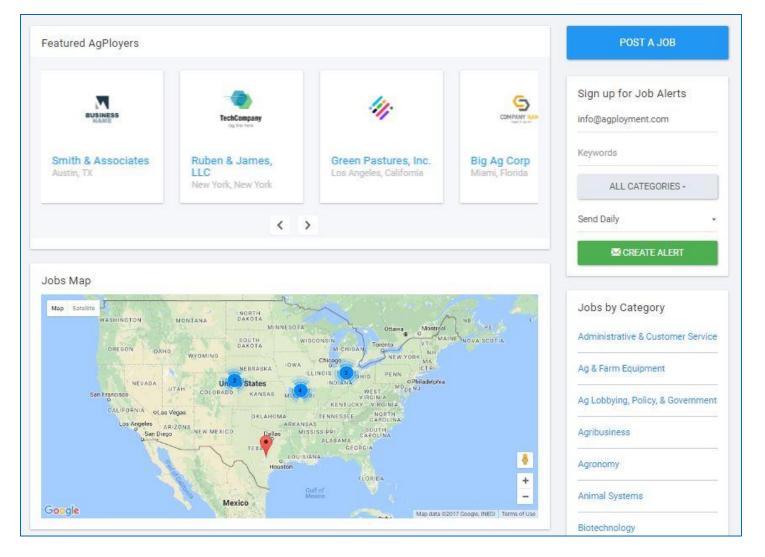
## **Getting Started**

Let's get a feel for the AgPloyment.com job board home page!



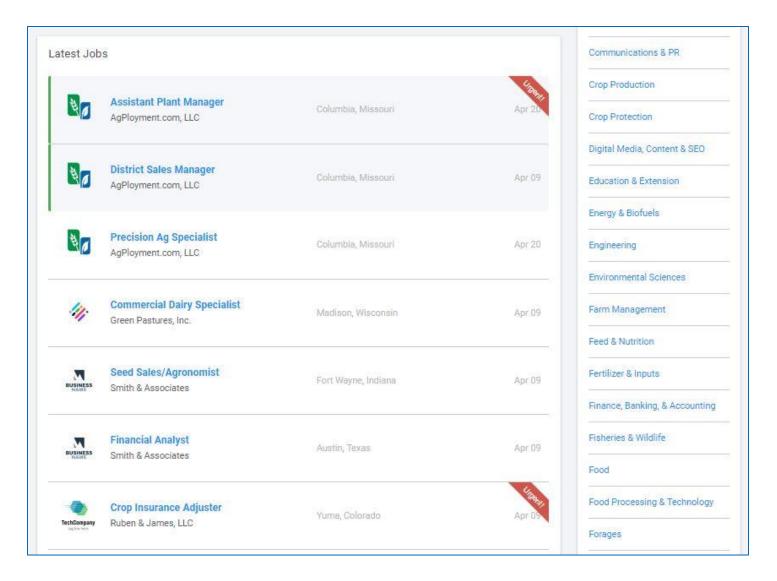
In the image of the job board home page above you will see the following:

- Our logo in the center Links back to the job board homepage
- Two menus in the upper right corner Sign up/log in to AgPloyee or AgPloyer accounts
- A menu in the top bar below logo Links to other sections of AgPloyment.com (See *Other AgPloyment.com Resources*)
- A search field Search for current job opportunities posted on the job board



Scrolling down the page below the search field you will see:

- Featured AgPloyers carousel on left
- Jobs Map below the carousel
- "Post A Job" button on top right Links to our job posting products page
- Email Job Alerts signup below the "Post A Job" button we *highly* recommend job seekers use this fantastic tool!
- Job Categories menu Each link will show jobs which have been tagged for that category



Scrolling down further you will see a list of current job opportunities. Note that Featured Jobs appear at the top of the list and are highlighted. Featured Jobs will also appear this way in any search or category results. "Urgent" stickers are another job post upgrade, and appear on the top right of each job listing.

Viticulture & Enology

Opportunities

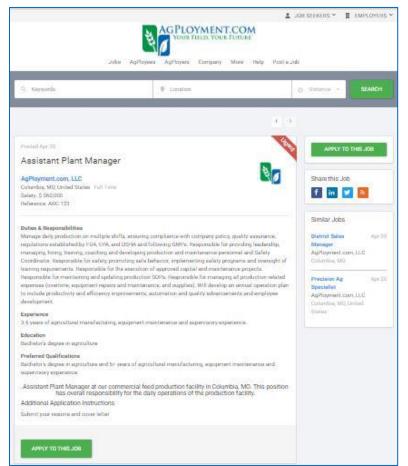
Work From Home & Dealership

VIEW AGPLOYERS

Lastly, below the Job Category menu you will see another button, labeled "View AgPloyers". This link will take you to the profile directory for every AgPloyer currently using AgPloyment.com.

Next, we'll take a look at the anatomy of a job post page!

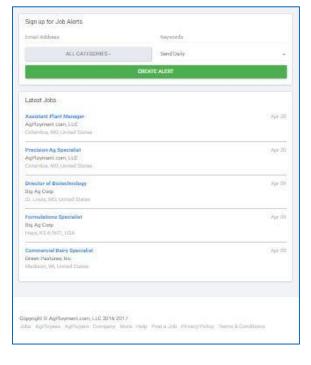
## Let's go over what is included on a job post page!



To the left you will see an example job post page for "Assistant Plant Manager"

The main box includes:

- Job title
- Employer (could be a for-profit business, a non-profit/association, a recruiting firm, an educational institution, or other AgPloyer)
- Location
- Salary
- Reference #
- Duties & Responsibilities
- Experience required
- Education required
- Preferred Qualifications
- Description of the position
- Additional Application Instructions
- And the "Apply" button



To the right of the main box you will see another "Apply" button, links to share this job on social media, and some related jobs that users may also be interested in.

Below the main box is another signup form for Email Job Alerts (we *highly* recommend job seekers take advantage of this great tool).

At the bottom of the job post page is a box which displays more of the latest jobs on the job board, similar to the list on the job board home page.

Now that you know how to navigate the site, we'll move on to creating an account.